



What Are The Benefits?

- Brings a new and innovative label effect
- Unique product offerings, can not be duplicated
- Eye catching, attract consumers to your brand
- Globally available with security for brand owner
- Lowest cost holographic decorative method





Holograhic Image



Standard printing



HolographINK Process What Are The Benefits?

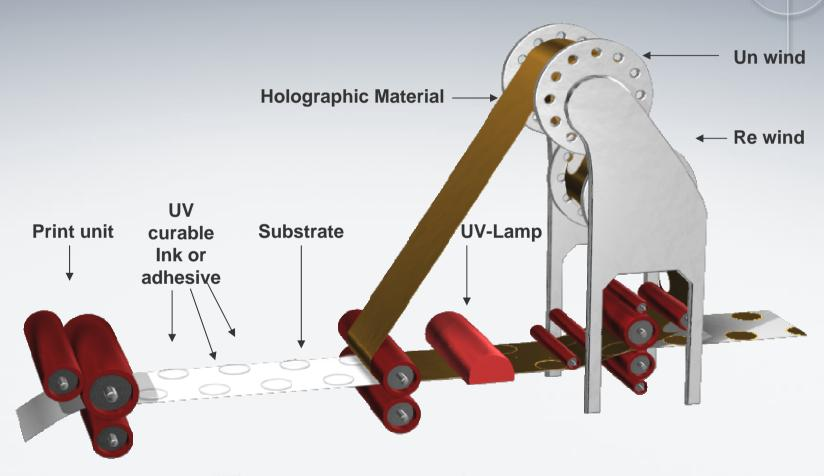
- Proven suitability on a wide variety of substrates
- Capability of being used with many different ink technologies and suitable for combination printing
- Capability to print different colors using the same holographic image
- Most cost effective way of using Holographic images (cheaper then Hot foil metallic!)





- Capability to print holographic screen images, which allows for the holographic image to appear in countless colours and areas of a label
- Allows for higher printing speeds compared to hot foil holographic imaging
- Print holographic images not achievable when using holographic substrate at a lower price









- Image is created via a printing plate
- UV curable ink or adhesive is used
- Holographic image is laminated over wet un-cured ink or adhesive
- Pass through UV lamp and ink or adhesive cures through foil, and bonds holographic material to base substrate creating a holographINK image



HolographINK Process Unlimited Images

- Final design is built on 3 elements:
 - Foil pattern
 - Ink / Adhesive shade
 - Design / image creation
- Same foil can create 1000 of colours and patterns
- HolographINK foil is available in:
 - Standard range
 - Alternative patterns
 - Personal designed patterns
 - Security Patterns





Standard patterns

HIP00059 Lots of dots

Over black Over white

HIP00038 Cracked Ice

Over black Over white

HIP00065 Donuts


Over black Over white


HIP00078 Pillar lights

Over black Over white












NOTE! These images are digital pictures trying to illustrate the patterns but the effect of HolographINK is difficult to reproduce this way.

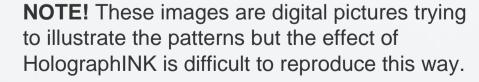
Alternative patterns



FlintGroup Narrow Web







Security patterns

ASIA

100%

500%

UINE ORIGINAL GENUINE ORIGINAL GENUINE ORIGINA GENUINA AUTENTICO GENUINA DI SILIPIA DE GIGINAL GENUINE ORIGINAL G

Signature:

designer: Ming-Yi Kao product#: #K204



#Asia





NOTE! These images are digital pictures trying to illustrate the patterns but the effect of HolographINK is difficult to reproduce this way.

Based on standard patterns

Cost Index	10 000 labels	50 000	100 000
Rotary hot foil	205	42,77	22,44
Dieless metalic foil	8,41	4,03	3,48
Holograpic PS substrate	14,61	10,67	10,14
Holographic Hot foil	208,14	45,47	25,14
HolographI NK	14,83	9,38	8,83

Cost estim per 1000 labels in Euros





- Upfront agreement with Flint Group Narrow Web and commitment to investigate full impact
- Decide brand and converter to work with
- Flint Group Narrow Web and converter develop concept including cost offers
- Converter provide prints for approval.
- Label approved for product launch.
- Exclusivities negotiated on case to case basis





- Cost for standard foil 1,46 € per sqm
- Minimum sample order 72 sqm (5 cm width x 1524 m length Butt roll)
- Master roll 960 sqm (63 cm width x 1524 m length)
- Master roll can be slit to customer specifications down to 5 cm width possible
- Have to use Flint Group Narrow Web UV Flexo ink (Flexocure Σ)
- Order everything you need from Flint Group Narrow Web
- Alternative patterns available at MOQ 930 sqm
- Possibility to design your own decorative exclusive pattern
- Security patterns for special applications



